

2023

INDONESIA CRYPTO & WEB3 INDUSTRY REPORT













TABLE OF CONTENTS

Global
Crypto
Market
2023

a.	Marke	et Overview	
	i.	2023 Crypto Market in Headlines	03
	ii.	2023 Global Market Overview	04
	iii.	Crypto in Asia	07
	iv.	2023 Crypto Crimes	09
b.	Marke	et Dominance	
	i.	Bitcoin Dominance	11
	ii.	Top Exchanges by Volume	12
	iii.	DeFi Sectors	13

Indonesian Landscape

a.	Indor	nesian Crypto Market	
	i.	Indonesian Web3 Landscape	18
	ii.	Indonesian Crypto Overview	19
b.	Recei	nt Development	
	i.	Web3 & Crypto Regulation	2
	ii.	Trading Ecosystem	25
	iii.	Registered Exchanges in	27
		Indonesia	
	iv.	Crypto Whitelist	28
	.,	Top Crypto Assats Traded	29

2024 Projection

a.	Bitcoin Halving	3
b.	Crypto Narratives to watch	
	in 2024	3

Sources









GLOBAL **CRYPTO** MARKET 2023







Overview

2023 Crypto Market in Headlines

19 Jan

Genesis Files for Chapter 11 Bankruptcy

31 Jan

Ordinal Launches NFTs on Bitcoin

17 Feb

SEC Sues Terraform Labs for Fraud and Misleading Investors

2 May

Balaji's \$1.5 Million **BTC Payment**

12 Apr

Ethereum Shanghai Shapella

28 Mar

CFTC Sues Binance for Violation of CEA & **CFTC Regulations**

18-13 Mar

Silvergate and Silicon Valley Bank Crisis, USDC Depegs

5 May

PEPE's \$1 Billion Market Cap

5-6 June

SEC Sued Binance and Coinbase

9 June

Bappebti Releases 501 Legal Crypto Assets in Indonesia

15 June

BlackRock Files Spot BTC ETF

12 Sep

FTX Liquidation

23 Aug

Shibarium Launch and Sam Bankman-Fried Jailed

17 July

Indonesia Releases World's First Crypto Exchange

13 July

Ripple's XRP Not Securities

24 OCT

ETF Bitcoin Spot Blackrock (Ishares) Listing on Depository

21 Nov

Binance pays \$4.3B fine, Zhao resigns, Richard Teng becomes CEO

6 Dec

Bitcoin hits US\$44,000 for the first time since February 2022









Global Market 2023

After the significant market cap decline of 64.1% in 2022 due to the collapse of FTX, crypto market in 2023 still remain positive.

There was a decrease in total crypto market capitalization by about 10% in Q3 2023, but still up by 35% year-to-date (YTD).

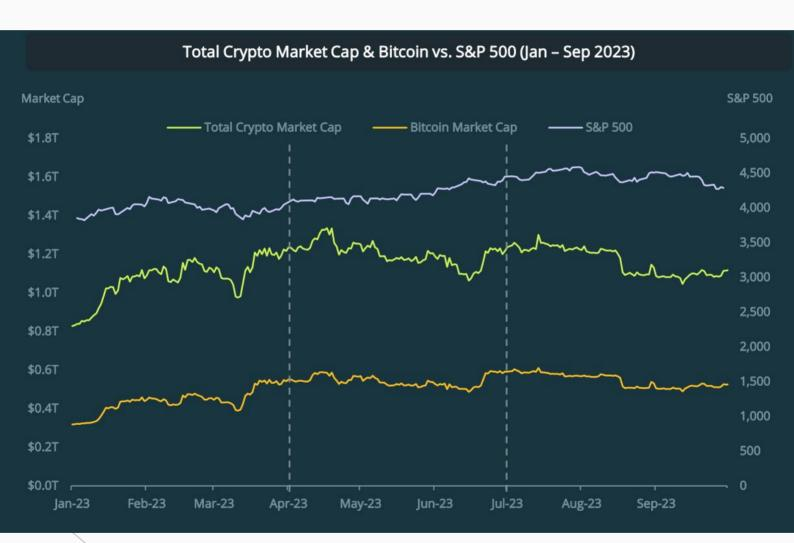


Image 1.1 Q3 Coingecko report Total Crypto Market Cap & Bitcoin vs. S&P (Jan - Sep 2023)

Crypto Market 2023 04









Global Market 2023

According to Chainalysis report, despite the overall downturn, there has been a marked recovery in grassroots crypto adoption since the time FTX exchange imploded. However, the level of adoption is still significantly lower than its all-time highs.

Index score by country income bracket

Q3 2020 - Q2 2023

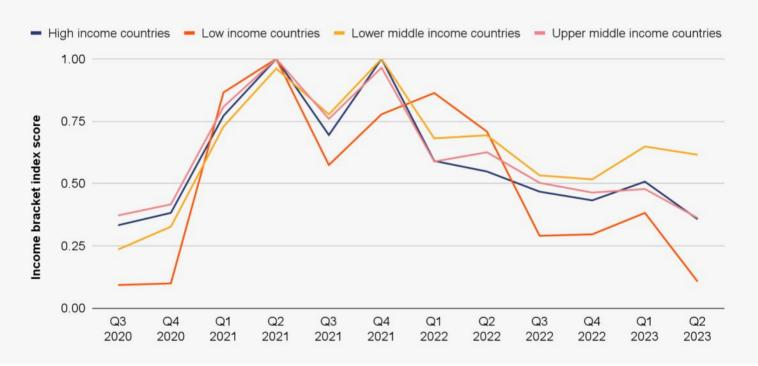


Image 1.2 Chainalysis 2023 Geography of Cryptocurrency Report

Interestingly, the decline in crypto adoption is not uniform across all regions or economic segments. Lower middle-income (LMI) countries have experienced a much stronger recovery in grassroots crypto adoption compared to other areas.

This suggests a divergence in adoption trends based on economic classification, with LMI countries showing more resilience or quicker recovery in crypto adoption compared to others.

Crypto Market 2023 05









Global Market 2023

Cryptocurrency value received by North America

Compared to rest of world, Jul 2022 - Jun 2023

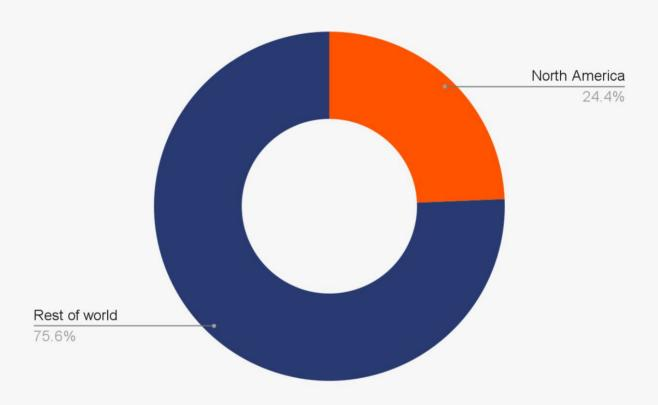


Image 1.3 Chainalysis 2023 Geography of Cryptocurrency Report

Based on The 2023 Geography of Cryptocurrency Report by Chainalysis, North America is the largest cryptocurrency market, with an estimated \$1.2 trillion in value received on-chain between July 2022 and June 2023. This represents 24.4% of global transaction activity during that period.

The Central & Southern Asia and Oceania (CSAO) region, which includes Indonesia, is a significant player in the cryptocurrency landscape. It is the third largest region, accounting for nearly 20% of global crypto activity.

Ocrypto Market 2023









Crypto in Asia

Cryptocurrency value received by Central & Southern Asia and Oceania

Compared to rest of world, Jul 2022 - Jun 2023

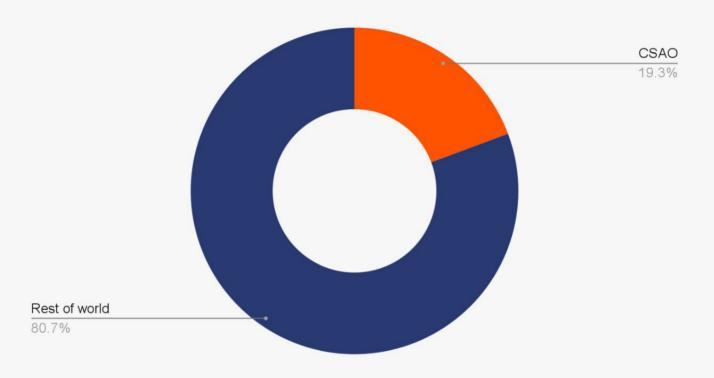


Image 1.4 Chainalysis 2023 Geography of Cryptocurrency Report

Central & Southern Asia and Oceania experienced an increase in its share of the global cryptocurrency market from 15.8% in 2022 to just under 20% in 2023, reflecting a growing influence and activity in the cryptocurrency space within this region.

The region dominates the top of the Global Crypto Adoption Index with several countries from this area, including Indonesia, ranking high.









Crypto in Asia

Regional transaction volume by transfer size

Jul 2022 - Jun 2023

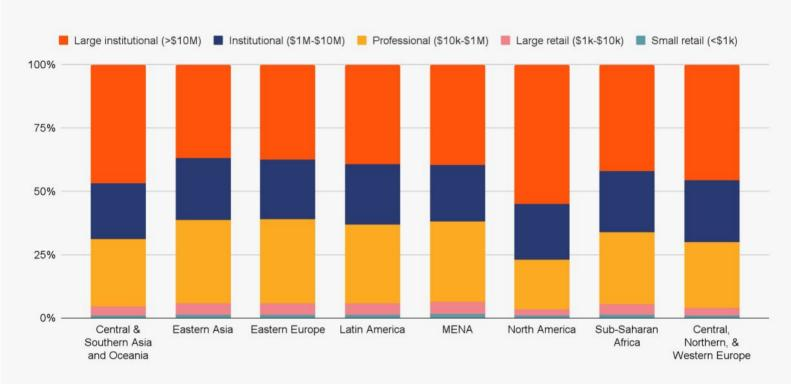
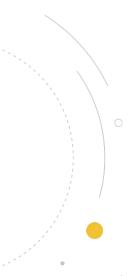


Image 1.5 Chainalysis 2023 Geography of Cryptocurrency Report



There has been a significant increase in decentralized finance (DeFi) activities in the region, accounting for about 55.8% of the regional transaction volume between July 2022 and June 2023. This is a substantial increase from the 35.2% in the previous year.

Additionally, institutional adoption has also grown, with 68.8% of the total transaction volume coming from transfers valued at \$1 million or more.





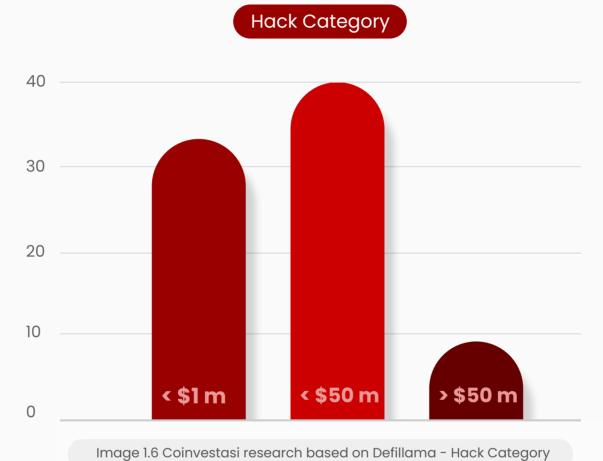


Crypto Crimes

 \bigcirc

Hacks





Hack categories are divided into three based on the amount of funds hacked.

A small hack is a hack worth less than US\$1 million. Medium hacks are hacks with a value between US\$1 million and US\$50 million. The big hack was a hack worth more than US\$50 million.

There were 34 small-scale hacks, 40 medium-scale hacks, and 8 large-scale hacks from Q1 until Q3 2023.

Crypto Market 2023 09







Crypto Crimes

Hacks

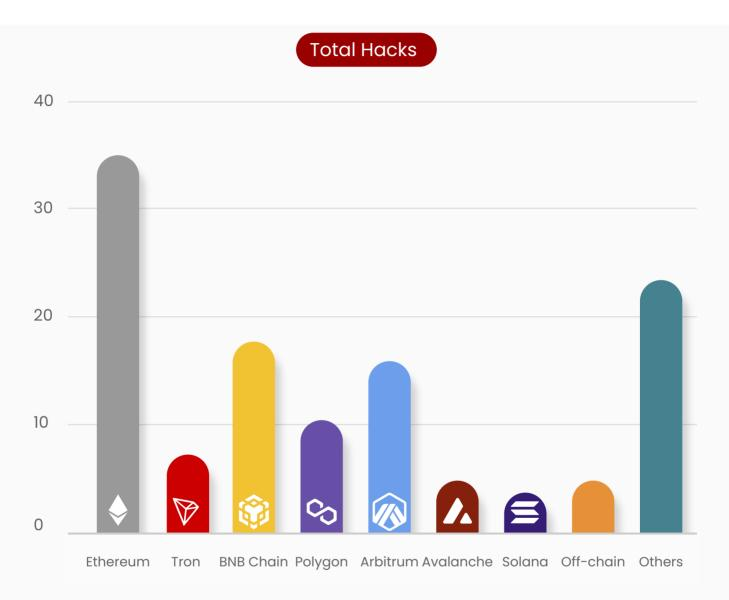


Image 1.7 Coinvestasi research based on Defillama - Hacks on different chains

dApps on the Ethereum chain became the most targeted for hacks with 35 hacking cases.

Meanwhile, Solana is the chain with the fewest hacks in this category, with only 2 hacking cases.







Bitcoin

Bitcoin dominance in January was on its lowest with less than 40%. Along with the current bitcoin rally, **the dominance increased and stayed above to 50%** since October 17th to the end of 2023.

Bitcoin Dominance

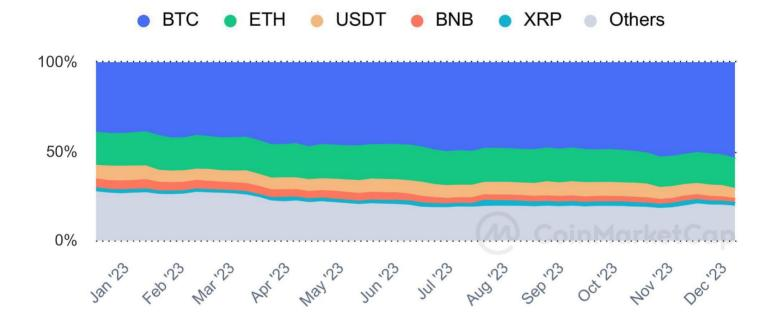


Image 1.8 Coinmarketcap - Bitcoin Dominance in 2023

The impact of Bitcoin dominance on the market:

Market Sentiment: High Bitcoin dominance can be seen as a sign of risk aversion among investors, while low dominance can indicate a greater appetite for risk.

Altcoin Price Movements: When Bitcoin dominance decreases, it often means that altcoins are gaining in value faster than Bitcoin. This can lead to altcoin seasons, where many altcoins experience significant price increases.







Top Exchanges by Volume

Top 10 Spot CEX Trading Volume Breakdown (Jan-Sep 2023)



Image 1.9 Q3 Coingecko report - Top 10 Spot CEX trading volume (Q1 - Q3 2023)

Crypto transactions are still dominated on centralized exchange platforms.

Globally, Binance dominates the market share of crypto spot centralized exchange with over 50% almost every month.

 \bigcirc







Market Dominance

Decentralized Finance

Q1 2023 was the best quarter for DeFi coins/tokens with a valuation increase of **+58.08%** from the beginning of 2023, from US\$16.48 billion to US\$26.04 billion.

However, in Q2 and Q3 it decreased to US\$21.17 billion. Overall, the DeFi valuation from the beginning of 2023 to the 3rd quarter experienced a change of **+28.50%**.

Valuation of Crypto DeFi Sector 2023

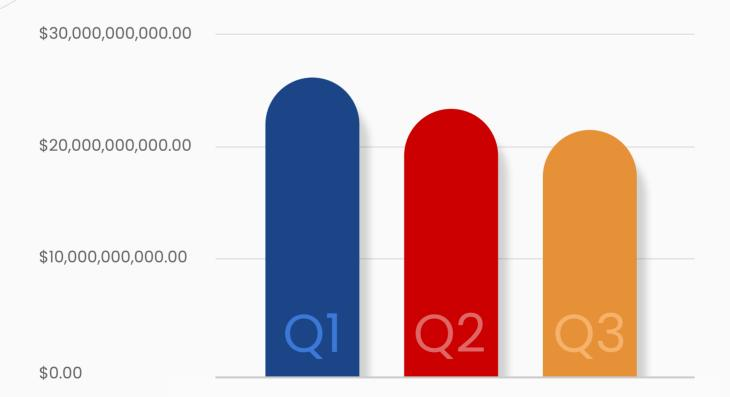


Image 1.10 Coinvestasi Research - valuation of DeFi Sector Q1-Q3 2023







Leading Sectors in DeFi

In terms of valuation. The DEX sector has the highest overall value across all three quarters in 2023 but has decreased steadily over each quarter, from \$8,899,000,000 in Q1 to \$5,999,000,000 in Q3.

No		Q1		Q2	Q3		
NO	Sector	Valuation	Sector Valuation		Sector	Valuation	
1	DEX	\$8,899,000,000.00	DEX	\$7,015,000,000.00	DEX	\$5,999,000,000.00	
2	Oracle	\$4,824,000,000.00	LSDGov	\$3,471,000,000.00	LSDGov	\$2,806,000,000.00	
3	LSDGov \$4,217,000,000.00		Derivatives	\$2,177,000,000.00	Derivatives	\$1,990,000,000.00	
4	Derivatives	\$2,653,000,000.00	Lending	\$2,556,000,000.00	Lending	\$3,131,000,000.00	
5	Lending	\$2,586,000,000.00	RWA	\$487,000,000.00	RWA	\$470,000,000.00	
6	YieldFarming	\$1,047,000,000.00	YieldFarming	\$816,000,000.00	YieldFarming	\$673,000,000.00	
7	Bridge	\$611,000,000.00	Oracle	\$3,888,000,000.00	Oracle	\$5,233,000,000.00	
8	Insurance	\$607,000,000.00	Bridge	\$525,000,000.00	Bridge	\$421,000,000.00	
9	RWA	\$600,000,000.00	Insurance	\$517,000,000.00	Insurance	\$447,000,000.00	

Table 1.1 Coinvestasi Research - valuation of DeFi Sector Q1-Q3 2023







Leading Sectors in DeFi

While the market celebrates the stellar year-to-date performances of Lending and Derivatives, DEX casts a more subdued shadow. Its valuation, has dimmed by 10.69% over the year, marking the weakest showing among all sectors.

In stark contrast, Lending has defied expectations, witnessing a phenomenal surge of 86.81%, while Derivatives has carved its own path to success with a commendable 62.05% increase.



Image 1.12 Coinvestasi Research - YTD Change in Valuation of DeFi Sector (Q1-Q3 2023)







Decentralized Exchange

Na	Post and	Tiples.	Market Cap in Billions USD					
No.	Protocol	Ticker	Starting	QI	Q2	Q3		
1	Uniswap	UNI	3894	4573	3974	3364		
2	THORChain	RUNE	386	431	310	579		
3	Pancakeswap	CAKE	528	676	328	265		
4	Curve DAO	CRV	343	724	658	454		
5	Osmosis	OSMO	347	447	298	193		
6	linch	IINCH	300	465	299	278		
7	Sushiswap	SUSHI	178	213	132	116		
8	B alancer	BAL	199	281	202	144		
9	TRADER Trader Joe	JOE	44	210	134	87		
10	VVS Finance	VVS	91	120	96	77		

Table 1.2 Top 10 Decentralized Exchange Tokens based on Market cap in 2023

Q1 2023 was the best quarter for DEX tokens with a valuation increase of +32.48% from the beginning of 2023 of US\$6.72 billion to US\$8.90 billion.

Uniswap is the leading DEX protocol with a dominant valuation always above 50% every quarter. This shows that DEX users still trust pioneer protocols like Uniswap even though many new DEXs are emerging.



INDONESIAN LANDSCAPE







Indonesian Web3 Landscape

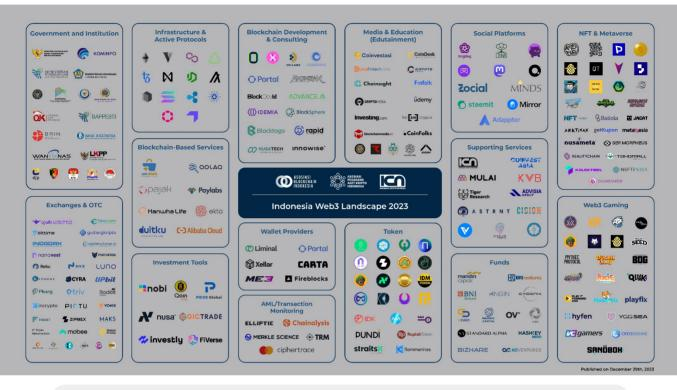


Image 2.1 Indonesia Web3 Landscape 2023

Government & Institutions 2022



Government & Institutions 2023



Business entities



Business entities



<u>1</u> 208

From the standpoint of businesses and enterprises in Indonesia, innovation has progressed rapidly, particularly in transaction-related aspects such as reporting, transaction monitoring, wallets, and other services. Various platforms are increasingly leveraging blockchain technology as a primary foundation or key supporter to enhance the efficiency and reliability of their services.

The global evolution of regulations has also contributed to garner increased attention from governments, institutions, and policymakers. Throughout the year 2023, numerous intensive discussions have transpired, resulting in a substantial expansion of the scope of blockchain and crypto asset development.







Indonesian Crypto Overview

Overall Index Ranking		Country	Region
1	®	India	Central & Southern Asia and Oceania
2	ш	Nigeria	Sub-Saharan Africa
3	*	Vietnam	Central & Southern Asia and Oceania
4		United States	North America
5		Ukraine	Eastern Europe
6	*	Philippines	Central & Southern Asia and Oceania
7		Indonesia	Central & Southern Asia and Oceania
8	C	Pakistan	Central & Southern Asia and Oceania
9		Brazil	Latin America
10		Thailand	Central & Southern Asia and Oceania

Table 2.1 Chainalysis 2023 Geography of Cryptocurrency Report - Global Adoption Index

Central and South Asia and Oceania, stands tall as a champion of grassroots crypto adoption.

A staggering 60% of the top 10 countries in the Chainalysis Global Crypto Adoption Index hail from this dynamic region, including Indonesia, whose impressive climb from 20th place in 2022 to 7th place in 2023 showcases the immense potential of the CSAO region.

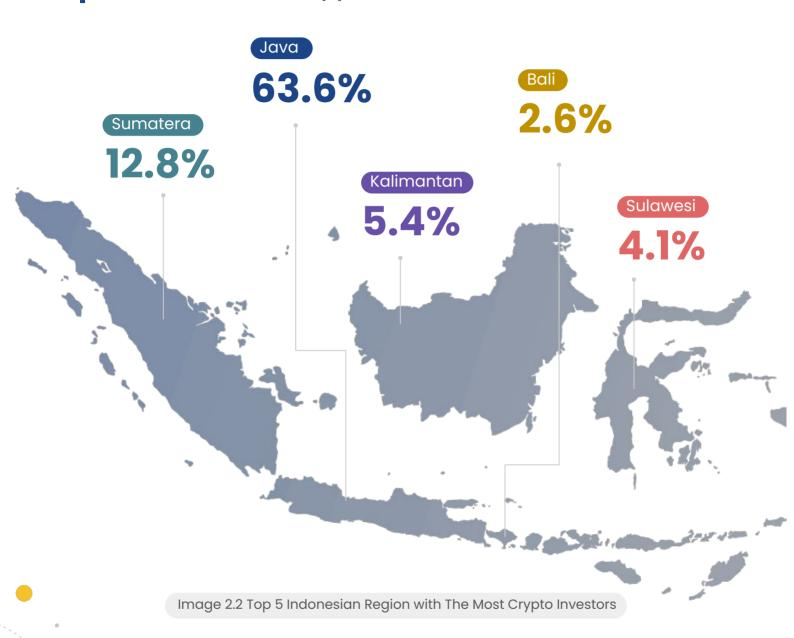






Indonesian Crypto Overview

18.25 million crypto investors



According to data from the Commodity Futures Trading Regulatory Agency (Bappebti/CoFTRA), the total number of crypto investors in Indonesia reached 18.25 million as of November 2023.

The average monthly increase in the number of registered customers is 437,900 customers. Java is the region with the highest number of crypto investors, at 63.6%.







Indonesian Crypto Overview

The total transaction value of crypto assets traded in Indonesia amounted to Rp122 trillion, despite the bear market conditions and the fluctuating dynamics from January to September, November 2023 experienced a significant upswing.





Image 2.3 Crypto Transaction Value January - November 2023. Source: CoFTRA







Web3 & Crypto Regulation



Indonesia's regulatory framework for Web3 and Crypto is still evolving, but the government has taken a proactive stance toward the market. Web3, often associated with blockchain, crypto assets, decentralized finance (DeFi), and non-fungible tokens (NFTs), is currently under observation and study by Indonesian regulators, with comprehensive regulations in a state of flux.

The Indonesian government has expressed interest in exploring blockchain and its applications, recognizing its potential across various sectors such as finance, supply chain, and governance. However, given the dynamic and evolving nature of Web3 technologies, regulatory bodies are diligently working to understand the associated risks and benefits before formulating comprehensive guidelines.





Web3 Regulation



The Ministry of Communication and Informatics (Kominfo) actively monitors blockchain activities to prevent potential illegal activities and ensure consumer protection in electronic operations. To regulate business activities and set product standards for the development of blockchain technology (KBLI 62014), Kominfo has issued Ministry Regulation No. 3 of 2021. In partnership with pertinent stakeholders, Kominfo advocates for the creation of regulatory sandboxes in diverse tech-related sectors such as fintech, telecommunications, and digital services. These sandboxes serve as controlled environments where innovative technologies or business models can be tested under relaxed regulatory conditions. This initiative aims to facilitate the growth of the industry while maintaining a vigilant regulatory approach.



 \bigcirc

Within the financial services sector, the Financial Services Authority (Otoritas Jasa Keuangan/OJK) has established a **regulatory sandbox** to promote innovation while ensuring regulatory oversight through OJK Regulation No. 13/POJK.02/2018 concerning Financial Digital Innovation in Financial Services Sector. This sandbox provides an opportunity for fintech startups and companies to test their innovative financial products, services, or business models in the evolving landscape of financial technology, including blockchain-based business innovation.

As of November 2023, **97 companies** have undergone the registration process for OJK's regulatory sandbox.




- 17 organizers of innovative credit scoring
- 8 organizers of transaction authentication
- 7 organizers of financial agents
- 6 organizers of electronic-know your customer (e-KYC)
- 5 organizers in the regulatory technology and electronic signature (regtech & e-sign)
- 4 organizers of financial planning
- 3 organizers of funding agents
- 3 organizers of insurance and technology/insurtech)
- 2 organizers on tax and accounting administrators
- 2 organizers in the wealth management technology (wealthtech)
- 1 organizer of online distress solutions
- 1 organizer of regtech-Politically Exposed Person (PEP)
- 1 organizer of insurance centers (insurance hub)







Crypto Regulation



Crypto asset transactions in Indonesia currently fall under the jurisdiction of the Commodity Futures Trading Supervisory Agency (Bappebti/CoFTRA), treating them as commodities. This arrangement will persist until the transition to the oversight of the Financial Services Authority (OJK) is finalized, in accordance with Law Number 4 of 2021. The regulatory framework for these transactions is mainly governed by CoFTRA Regulation Number 13 of 2022 and CoFTRA Regulation Number 8 of 2021, which provide guidelines for organizing crypto asset trading on the futures exchange. These regulations emphasize compliance within the dynamic landscape of crypto asset transactions.

In the past few years, crypto asset transaction regulations in Indonesia have developed with the issuance of several regulations. By the end of 2023, the regulatory framework is as follows:





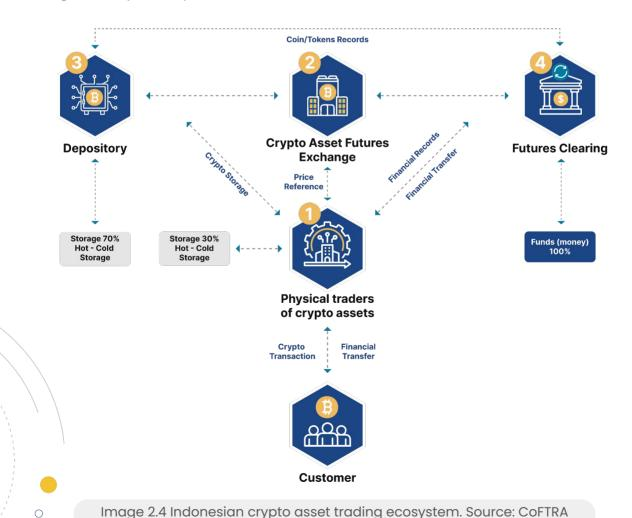


Indonesian Crypto Trading ecosystem



CoFTRA Regulation Number 8 of 2021 and Number 13 of 2022 concerning Guidelines for the Crypto Asset Trading Implementation in the Futures Exchange.

Highlights licensing requirements, rights and responsibilities for crypto exchanges, Self Regulatory Organizations (Crypto Asset Futures Exchange, Clearing House, and Depository), trading processes, and supervisory & monitoring provisions. This regulation established as foundation for SROs monitoring activity. In mid-July 2023, CoFTRA gave licensing approval for Crypto Asset Futures Exchange, Futures Clearing House for Guaranteeing and Settlement of Crypto Asset Physical Market Trades, and Crypto Asset Storage Managers (Depository).









Indonesian Crypto Trading ecosystem

Self-Regulatory Organization (SRO)	Company	Function
Crypto Asset Futures Exchange	CFX PT Bursa Komoditi Nusantara	Crypto Exchangers, as per CoFTRA licensing, are required to report, handle transactions, monitor markets in real-time, and develop crypto futures and other derivative products. They also play a role in making system recommendations and building membership.
Futures Clearing House	KLIRING BERJANGKA INDONESIA PT Kliring Berjangka Indonesia	Financial settlement, Delivery versus Payment (DvP) function, financial integrity monitoring, transaction suspend function.
Depository	Tennet Depository PT Tennet Depository Indonesia	Manage the storage, supervision and/or delivery of customer crypto assets belonging to Crypto Asset Exchanges.

Table 2.2 Key Players in Indonesian Crypto Trading Ecosystem

Transaction Process

- Potential customers open an account in the Crypto Exchanges. After passing the **KYC procedures** and being approved as customers, they can transact through the Crypto Exchanges platform for the following transaction types: Fiat (IDR) with Crypto Assets (or vice versa), Swap, or place quotations for crypto assets.
- Customers deposit funds into a Segregated Account of the Crypto Exchanges that 2. is controlled by the Futures Clearing House (100%). The intended funds are used to purchase Crypto Assets.
- 3. The crypto assets that have been transacted (public and private keys) will be stored by the Depository, both in the form of "Hot Wallet" and "Cold Wallet".
- There will be financial record-keeping between the Crypto Exchanges and the Futures Clearing House, including records of ownership of crypto assets. The Futures Clearing House will verify the monetary amount with the crypto assets held at the Depository.
- 5. Reporting of transactional data from the Crypto Exchanges, Futures Clearing House, and Depository will be delivered to the Crypto Asset Futures Exchange as the baseline for price reference and market supervision.







Registered Exchanges in Indonesia

There are 32 registered local exchanges in Indonesia. This number grew from 25 exchanges in 2022.








































































Crypto Whitelist



CoFTRA Regulation Number 4 of 2023 concerning Amendments to CoFTRA Regulation Number 11 of 2022 concerning Determining the List of Crypto Assets that Can Be Traded on the Physical Crypto Asset Market (Positive List).

Updating the positive list that previously contained a list of 383 (three hundred thirty-eight) crypto assets to 501 (five hundred one) crypto assets. In ensuring crypto asset customers' protection and the continuity of the crypto asset industry with integrity, CoFTRA considers the following matters as criteria:



Public ownership in a reasonable range (more than 30%)



Sufficient coin/token project information about security, profile, business model governance, system scalability, and development roadmap)



Developer integrity according to the team's track record and transparent fund management



Integrity in project development



Fairness, where the benefits of coin/token ownership are commensurate with the price, can be sustainable and are based on a fair price (free from monopoly and manipulation)



Provide access to updated information



Have had an assessment of the feasibility and sustainability of the business model, system security and risks, either from independent institutions, communities or associations



Have a strong and stable community

Transparency on supply and distribution of crypto assets

Receive funding support







Anti Money Laundering & Transactión Monitoring



CoFTRA Regulation Number 8 of 2023 amends CoFTRA Regulation Number 5 of 2023, focusing on Guidelines for Preventing Funding for the Proliferation of Weapons of Mass Destruction by Futures Brokers, Prospective Crypto Asset Physical Traders, and Crypto Asset Physical Traders (Crypto Exchanges).

Guided by the National Risk Assessment, Sectoral Risk Assessment, and Indonesia's membership in the Financial Action Task Force (FATF), Bappebti establishes guidelines for Crypto Exchanges to identify, assess, and comprehend risks associated with crypto asset transactions. Within this framework, Crypto Exchanges are mandated to implement a monitoring policy and Anti-Money Laundering/Countering the Financing of Terrorism (AML-CFT) & Prevention of Weapons of Mass Destruction (PWMD) risk management and mitigation procedures, encompassing:



Identify and verify potential customers, customers and beneficial owners



Data monitoring and updating



Maintaining accurate CDD/EDD, transaction and DPPSPM data



Reporting on ML-FT & WMD prevention programs



Reporting to PPATK/INTRAC








Crypto Accounting Classification



CoFTRA Regulation Number 3 of 2023 concerning Guidelines for Criteria for Public Accountants and Public Accounting Firms in the Commodity Futures Trading Sector.



Standard criteria are set for Public Accountants or Accounting Firms auditing the Annual Financial Report for Crypto Exchanges. The criteria define qualifications and expectations.

Businesses must report their intended use of these services to Bappebti in advance, ensuring transparency and regulatory oversight.



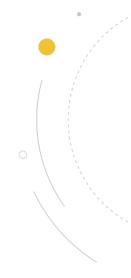




Top Crypto Assets Traded in Indonesia

Based on data provided by Bappebti/CoFTRA, USDT and BTC emerge as the leading crypto assets in terms of transaction value for the period spanning January to November 2023. Among the frequently featured digital assets in the top 5 rankings are SHIB, DOGE, and XRP.

However, in November 2023, SOL claimed the third position, surpassing ETH, while AXS made its appearance and secured the fifth spot in the rankings.




No	Jan	Feb	Mar	Apr	May	Jun	Jul	Aug	Sep	Oct	Nov
1	USDT	USDT	USDT	USDT	USDT	USDT	USDT	USDT	USDT	USDT	USDT
2	BTC	BTC	BTC	BTC	BTC	BTC	BTC	BTC	BTC	BTC	BTC
3	ETH	ETH	SOL								
4	SOL	SHIB	SHIB	DOGE	DOGE	DOGE	DOGE	XRP	XRP	XRP	ETH
5	DOGE	DOGE	DOGE	SHIB	SHIB	SHIB	XRP	DOGE	DOGE	DOGE	AXS

Table 2.3 Top 5 Crypto Assets in Indonesia Based on Transaction Value









2024 PROJECTIONS







Bitcoin Halving

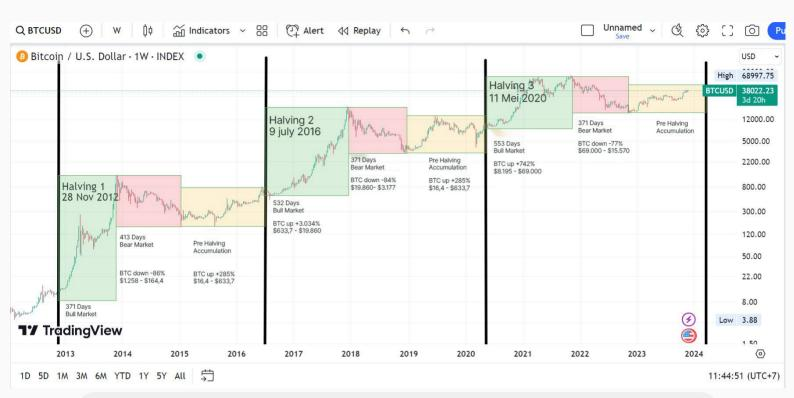


Image 4.1 Bitcoin Historical Price Movement Pre and Post-Bitcoin Halving

Bitcoin Halving is a mechanism in Bitcoin blockchain, which reduces 50% of the reward of Bitcoin mining. This happens every 210,000 Block transactions or around four years.

Every four years, give or take, the number of Bitcoin distributed to the market will be decreased by half. Essentially this mechanism helps Bitcoin to control its supply and distribution, to ensure Bitcoin stays deflationary.

That is the reason why Bitcoin halving is a highly anticipated moment in crypto world. Bitcoin Halving is often considered as the trigger of a crypto bull-run, sending Bitcoin and other cryptocurrencies to new all-time highs.





Crypto Narratives to watch in 2024



Real World Assets (RWA)

RWA's notable growth in 2023, with Total Value Locked (TVL) reaching \$5.97 billion, comprising 6.2% of DeFi protocol TVL. Reasons include substantial TVL growth, potential adoption by large institutions, and global access to previously restricted investments.



Layer-2 Solutions

The sector has seen significant growth, especially in ETH assets, with a TVL increase of +233% from \$7.29 billion to \$24.31 billion. Factors contributing to potential hype: Ethereum Improvement Proposal (EIP) 4844 release and limited Layer-2 projects compared to Layer-1.



Bitcoin Infrastructure

Focuses on protocols developing functionalities on the Bitcoin network. Hype potential due to Bitcoin's leading status and limited protocols dedicated to Bitcoin development.



Artificial Intelligence in Crypto

Al-themed projects experienced a +244% market cap increase (from US\$769 million to \$2.65 billion) since early 2023. Potential attributed to ongoing technological innovation, a relatively small market share, and global Al trends.







Sources

Bappebti. Calon Pedagang Fisik Aset Kripto. Accessed on Dec 3rd 2023, from

Chainalysis. Geography of Cryptocurrency Report 2023. Accessed on Oct 25th 2023, from https://go.chainalysis.com/geography-of-cryptocurrency-2023.html.

Coingecko. 2023 Q3 Crypto Industry Report. Accessed on Oct 24th 2023, from

Coinmarketcap. Bitcoin Dominance. Accessed on Dec 31st 2023, from

Defillama. Protocol Categories. Accessed on Nov 17th 2023, from

Palguna, Ary. (2023, Dec 20th). 5 Narasi Kripto yang Diprediksi Meledak di 2024. Accessed on Dec 21st 2023, from

Primary Data of Crypto Transaction Value from Bappebti/CoFTRA.

Primary Data of Registered Crypto Customers from Bappebti/CoFTRA.

Primary Data of Top Crypto Traded from Bappebti/CoFTRA.

Related Regulation

Financial Services Authority/OJK Regulation No. 13/POJK.02/2018.

Financial Services Authority/OJK Law Number 4 of 2021.

CoFTRA/Bappebti Regulation Number 8 of 2021.

CoFTRA/Bappebti Regulation No.13 of 2022.

CoFTRA/Bappebti Regulation Number 3 of 2023.

CoFTRA/Bappebti Regulation Number 4 of 2023.

Ministry of Communication and Information Regulation No.3 of 2021.



Asosiasi Blockchain dan Pedagang Aset Kripto Indonesia is an association composed of business entities implementing blockchain technology and registered crypto exchanges in Indonesia.



The association primarily focuses on establishing a high-quality business environment to promote understanding, utilization, progression, and competitiveness in the Web3 market at both national and international levels.



Driven by the values of equality, decentralization, empathy and responsibility, the Association is committed to supporting the massive, transparent, and systematic penetration of blockchain technology and crypto asset ecosystem while upholding ethical standards and best practices within this dynamic space.

Website: asosiasiblockchain.co.id — aspakrindo.org

(a) Instagram : aspakrindo_abi

▼ Telegram : ABI-Aspakrindo & Friends

in LinkedIn : Asosiasi Blockchain & Pedagang Aset Kripto Indonesia



Organizer of Coinfest Asia & the leading cross-platform crypto & blockchain media in Indonesia since 2017.

Coinvestasi provides daily informative and creative contents for Indonesian crypto and blockchain enthusiasts on Coinvestasi.com, YouTube, Instagram & daily discussion on Twitter, Telegram and Discord Community.

A part of the crypto media group, Indonesian Crypto Network (ICN)



VISIT WEBSITE

Follow Coinvestasi on







Join Coinvestasi community on







OUR SERVICES



Foundational Content Marketing

Remove barriers for users with foundational contents



Press Release and Media Monitoring

Get the word out across all crypto media and mainstream media outlets too.



Events and Roadshow

Engage and interact face-to-face with potential users



Influencer Marketing

Connect, manage and market through the right influencers



Community Building & ManagementBuilding a strong local community of

users

KEY CHANNELS

Access the largest crypto & blockchain audience in Indonesia







PAST CLIENTS

CARDANO

BNB CHAIN

♦ Huobi Global

PINTU

M NEVS

🔊 linch

△ Fireblocks

♦BINANCE

BYBIT

S SOLANA

€ Tokocrypto

INDODAX

UPbit

な Tezos